

# **INSTALLATION GUIDE FOR** PCLUA1507BRG and PCLUA1507MBK

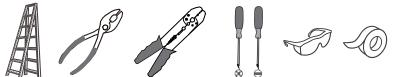
# SAFETY INFORMATION

Please read and understand this entire manual before attempting to assemble, install or operate the product.

WARNING

- RISK OF ELECTRIC SHOCK Before beginning installation, turn off electricity at the circuit breaker box or the main fuse box.
- CAUTION
- For your safety, read instructions completely before beginning installation.
- If in doubt about electrical installation, consult a licensed electrician.

**TOOLS REQUIRED** 



E XO
------

#### 120Vac, 60Hz Model No. Wattage Ratings PCLUA1507BRG 8W PCLUA1507MBK 8W

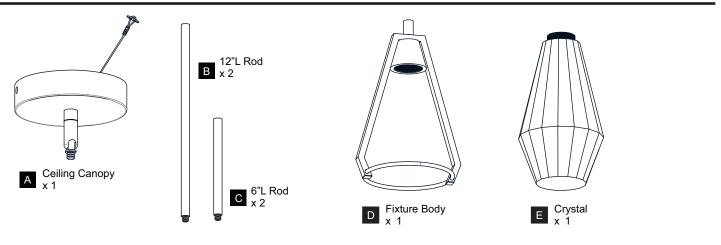
Released Date: 2024-03-01

### **CARE AND MAINTENANCE**


Wipe clean using soft, dry cloth or static duster. Always avoid using harsh chemicals and abrasives to clean fixture as they may damage the finish.

If you need further assistance call Quoizel Customer Care at 1-800-645-3184 (9:00am - 5:00pm EST), or visit us on-line at www.quoizel.com.

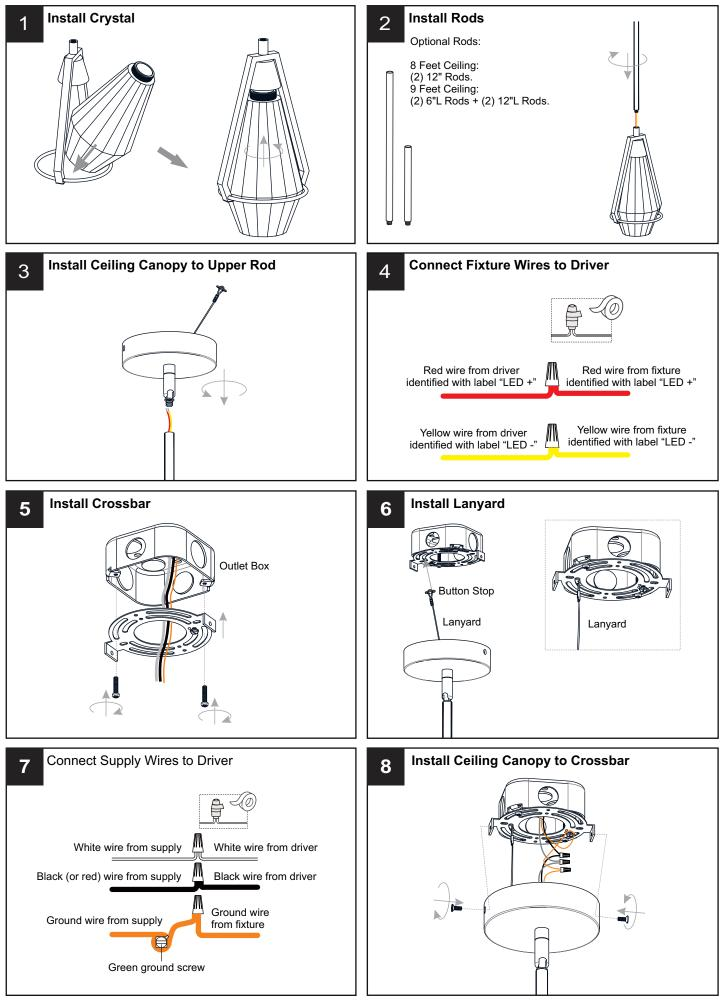
### **PACKAGE CONTENTS**



## **MOUNTING HARDWARE**



### INSTALLATION



Your installation is now complete! Restore electricity and save this sheet for future reference.