

# **SAFETY INFORMATION**

Released Date: 2022-04-14

Please read and understand this entire manual before attempting to assemble, install or operate the product.

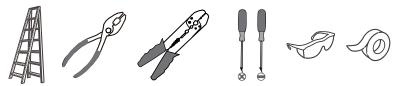
#### WARNING

- RISK OF ELECTRIC SHOCK Before beginning installation, turn off electricity at the circuit breaker box or the main fuse box.
- RISK OF FIRE Use bulbs specified by the markings and/or labels on the fixture. •

#### CAUTION

- For your safety, read instructions completely before beginning installation.
- Turn off electricity to fixture before replacing the bulb(s).

#### **TOOLS REQUIRED**

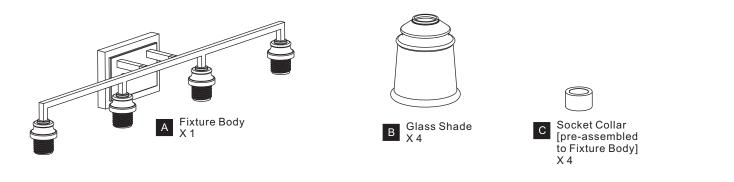


## **CARE AND MAINTENANCE**

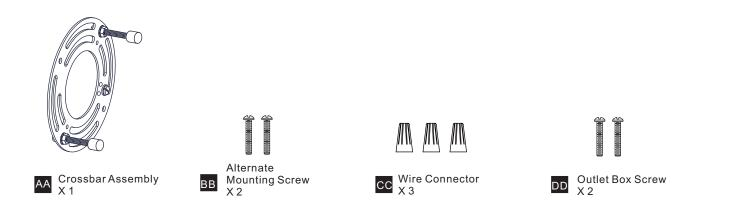
Wipe clean using soft, dry cloth or static duster. Always avoid using harsh chemicals and abrasives to clean fixture as they may damage • the finish.

If you need further assistance call Quoizel Customer Care at 1-800-645-3184(9:00am - 5:00pm EST), or visit us on-line at www.quoizel.com

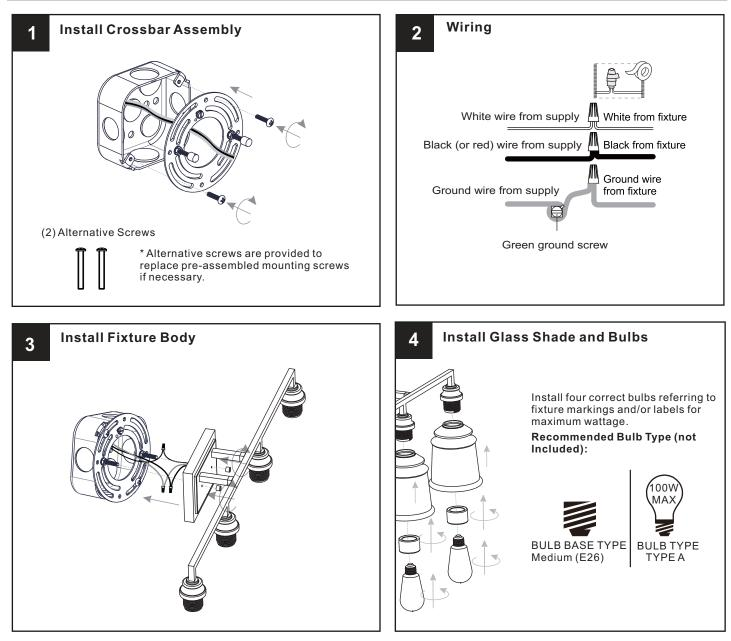
# **PACKAGE CONTENTS**



## **MOUNTING HARDWARE**



#### INSTALLATION



Your installation is now complete! Restore electricity and save this sheet for future reference.