


Installation Guide For Style AWD8606MBK

Tools Required



Light Source







TYPE A

1 BULB REQUIRED BULB NOT INCLUDED

▲ Warnings and Cautions

Turn off the electricity at the circuit breaker before installation. Consult a licensed electrician if in doubt about installation.

Turn off power to the fixture and allow the bulbs to cool before replacing.

Package Contents

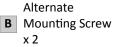
Preparation: Identify and inspect all parts before beginning the installation.

Missing or damaged parts? Contat your original place of purchase.

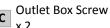
PARTS BAG





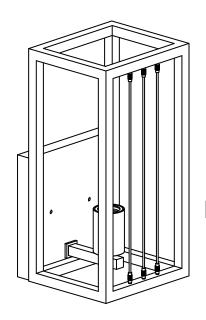








Wire Connector



Fixture Body

Table of Contents

Crossbar Assembly

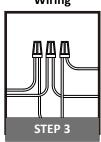
Alternate **Mounting Screw**



Crossbar Assembly

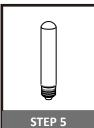


Wiring



Fixture Body





Bulb

