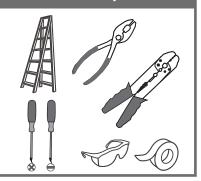
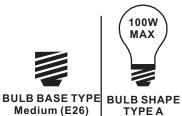


### Installation Guide For Style MAN8407WT

### **Tools Required**



### **Light Source**



1BULBREQUIRED BULBNOTINCLUDED

# $oldsymbol{\Delta}$ Warnings and Cautions

Turn off the electricity at the circuit breaker before installation. Consult a licensed electrician if in doubt about installation.

Turn off power to the fixture and allow the bulbs to cool before replacing.

#### **Package Contents**

**Preparation**: Identify and inspect all parts before beginning the installation.

Missing or damaged parts? Contact your original place of purchase.





Crossbar A Assembly



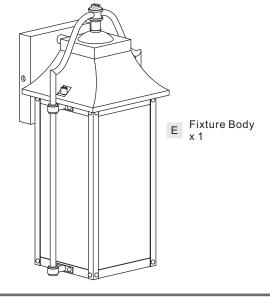
Mounting Screw



**Outlet Box Screw** 



Wire Connector

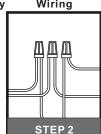


#### Table of **Contents**

**Crossbar Assembly** 



STEP 1



Wiring

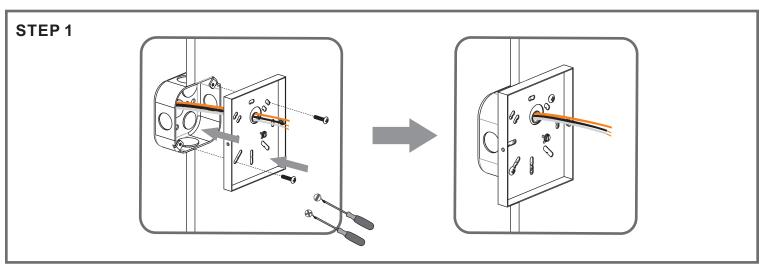


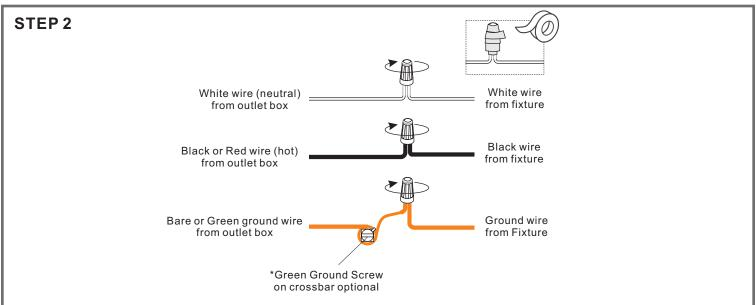


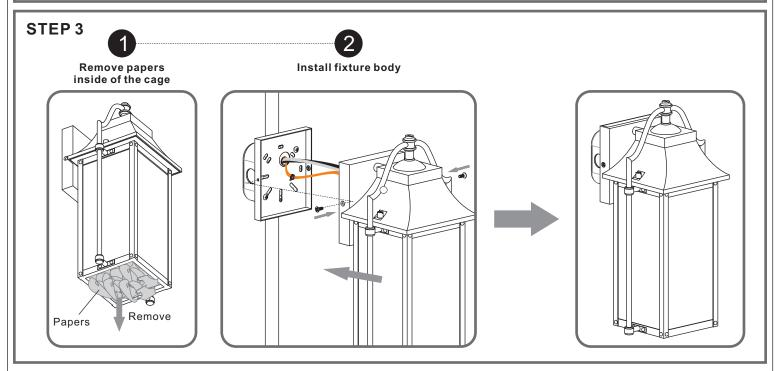
STEP 4



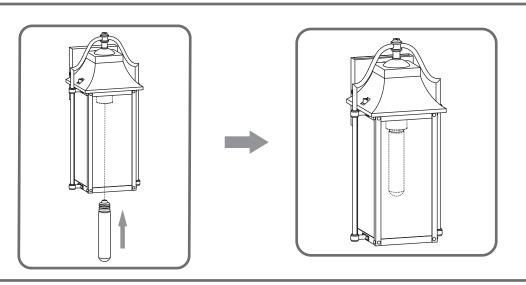
STEP 5







## STEP 4



## STEP 5

