


### Installation Guide For Style PCTK1616C

# **Tools Required**



### **Light Source**

40W MAX



**BULB SHAPE TYPE G9 XENON** 

6BULBS REQUIRED **BULBSINCLUDED** 

## $oldsymbol{\Delta}$ Warnings and Cautions

Turn off the electricity at the circuit breaker before installation. Consult a licensed electrician if in doubt about installation.

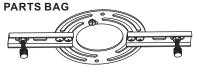
Turn off power to the fixture and allow the bulbs to cool before replacing.

Do not touch the bulb with bare hands use a cloth or glove.

### **Package Contents**

Preparation: Identify and inspect all parts before beginning the installation.

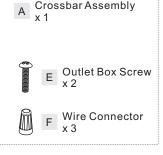
Missing or damaged parts? Contact your original place of purchase.

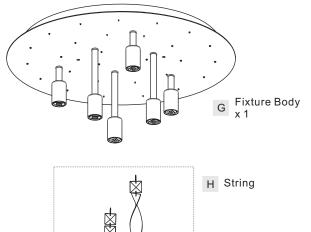


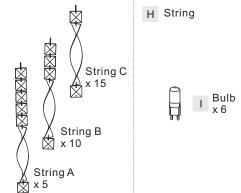












#### Table of **Contents**



