

Installation Guide For Style BAE9010GK





1BULB REQUIRED BULBNOTINCLUDED

⚠ Warnings and Cautions Turn off the electricity at the circuit breaker

before installation. Consult a licensed electrician if in doubt about installation.

Turn off power to the fixture and allow the bulbs to cool before replacing.

Package Contents

Preparation: Identify and inspect all parts before beginning the installation. Missing or damaged parts? Contact your original place of purchase.

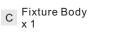
PARTS BAG



Mounting Screw x 3







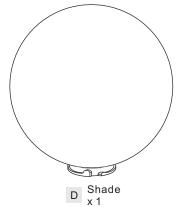
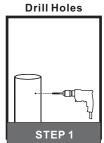
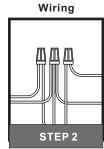
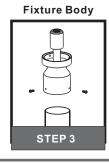
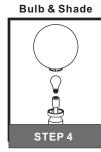


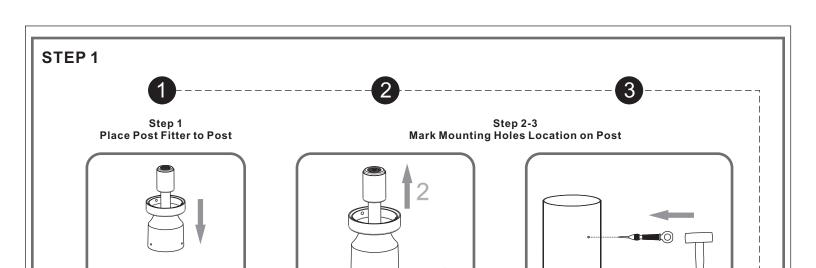
Table of **Contents**

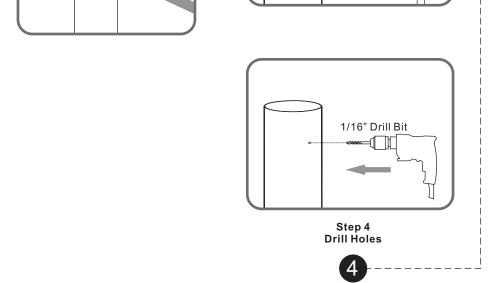


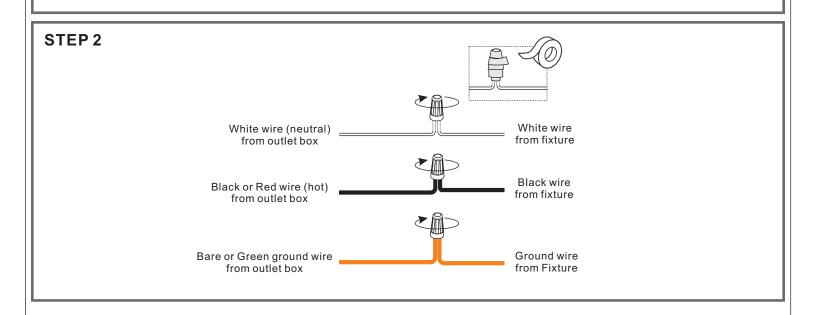












STEP 3

