


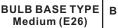
Installation Guide For Style BLH1508EK

Tools Required



Light Source







TYPE A

1BULB REQUIRED BULBNOTINCLUDED

Fixture Height Adjustable 17" to 109"

⚠ Warnings and Cautions

Turn off the electricity at the circuit breaker before installation. Consult a licensed electrician if in doubt about installation.

Turn off power to the fixture and allow the bulbs to cool before replacing.

Package Contents

Preparation: Identify and inspect all parts before beginning the installation.

Missing or damaged parts? Contact your original place of purchase.

PARTS BAG







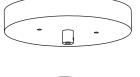
Outlet Box Screw



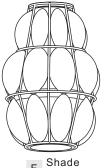
Wire Connector



D Safety Clip



Ceiling Canopy Е



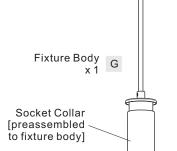


Table of **Contents**

Crossbar Assembly



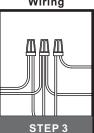
STEP 1

Fixture Body

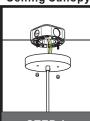


STEP 2

Wiring



Ceiling Canopy



STEP 4

Shade & Bulb



