

Installation Guide For Style PCDZ136MBK

Tools Required

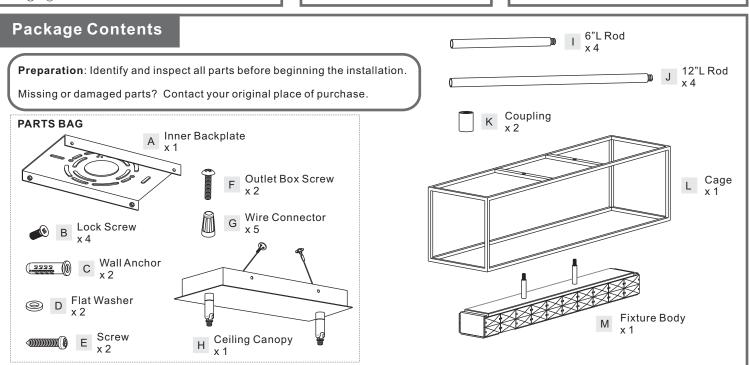
Light Source

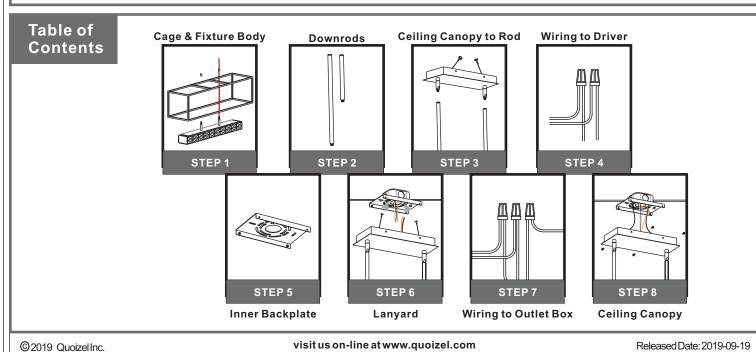
LED

Fixture Height Adjustable 13.5" to 49.5"

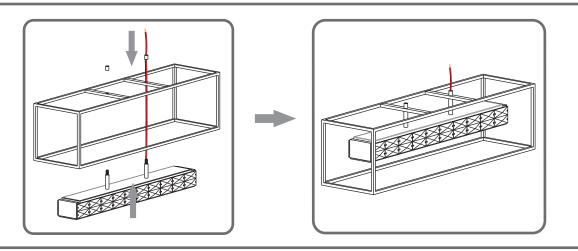
△ Warnings and Cautions

Turn off the electricity at the circuit breaker before installation. Consult a licensed electrician if in doubt about installation.

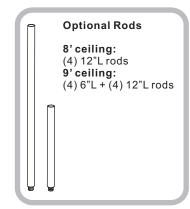


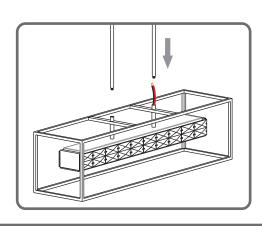


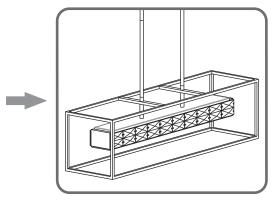
STEP 1



STEP 2

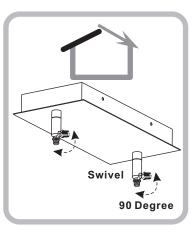






Install Swivels to upper rods





For angled ceilings, Swivel opening towards wall.

©2019 QuoizelInc.



Separate Swivels from ceiling canopy

