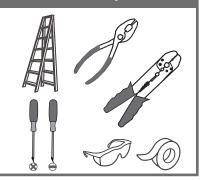



Installation Guide For Styles MSQ8409RK

Tools Required



Light Source



BULBNOTINCLUDED

⚠ Warnings and Cautions

Turn off the electricity at the circuit breaker before installation. Consult a licensed electrician if in doubt about installation.

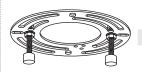
Turn off power to the fixture and allow the bulbs to cool before replacing.

Package Contents

Preparation: Identify and inspect all parts before beginning the installation.

Missing or damaged parts? Contact your original place of purchase.

PARTS BAG

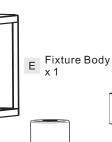


Crossbar Assembly









G Socket Collar

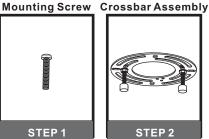
x 1

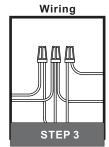
F Shade x 1

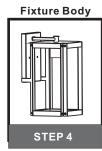
Table of **Contents**

Alternate

STEP 1

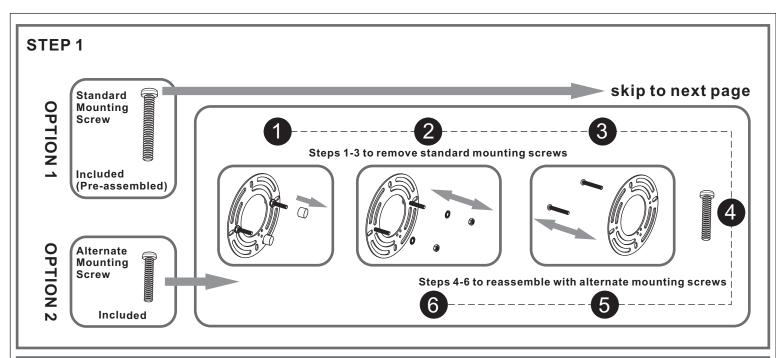


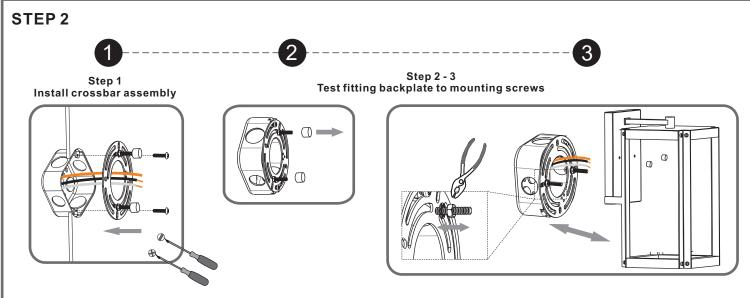


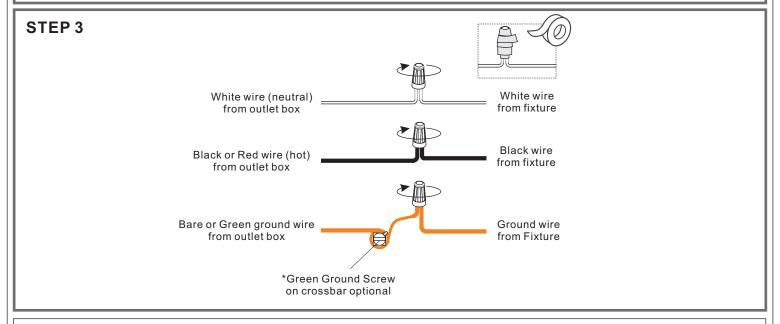












©2019 QuoizelInc.

visit us on-line at www.quoizel.com

