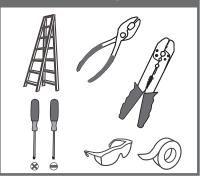
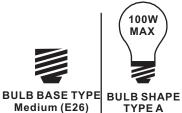
Installation Guide

For Styles MGN8406MBK and MGN8408MBK

Tools Required



LightSource



1BULBREQUIRED BULBNOTINCLUDED

⚠ Warnings and Cautions

Turn off the electricity at the circuit breaker before installation. Consult a licensed electrician if in doubt about installation.

Turn off power to the fixture and allow the bulbs to cool before replacing.

Package Contents

Preparation: Identify and inspect all parts before beginning the installation.

Missing or damaged parts? Contact your original place of purchase.

Inner Backplate

PARTS BAG









C Outlet Box Screw



D Wire Connector

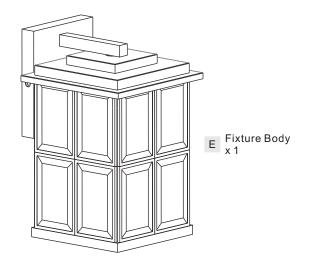
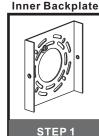
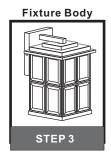


Table of Contents

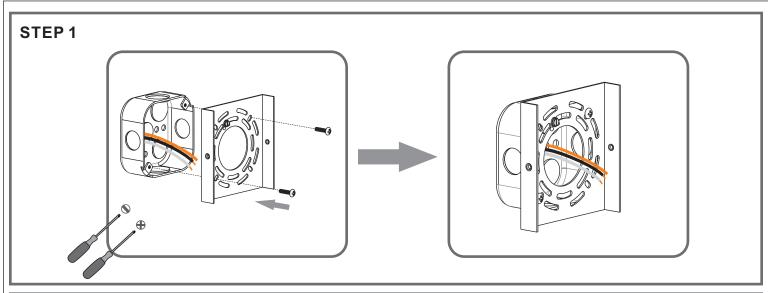


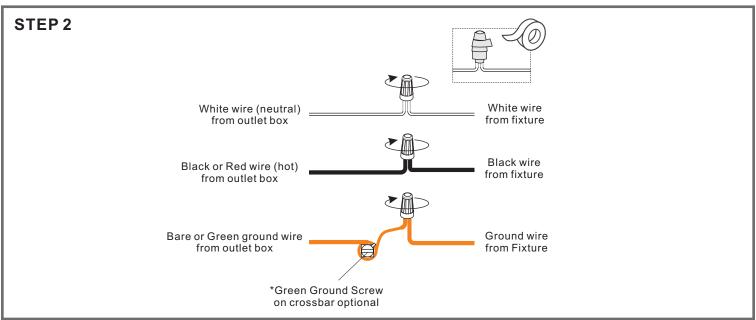
Wiring

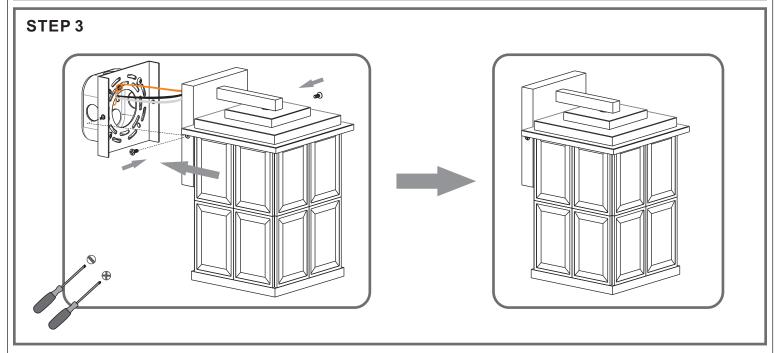




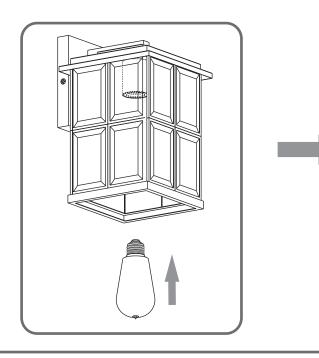


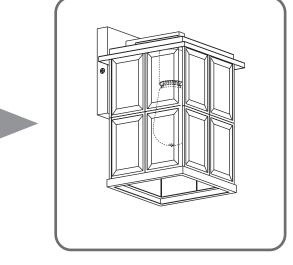






STEP 4





STEP 5

