


Installation Guide For Style AWD8616MBK

Tools Required



Light Source



BULB BASE TYPE Medium (E26)



BULB SHAPE TYPE A

2 BULBS REQUIRED BULBS NOT INCLUDED

▲ Warnings and Cautions

Turn off the electricity at the circuit breaker before installation. Consult a licensed electrician if in doubt about installation.

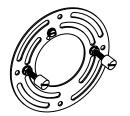
Turn off power to the fixture and allow the bulbs to cool before replacing.

Package Contents

Preparation: Identify and inspect all parts before beginning the installation.

Missing or damaged parts? Contat your original place of purchase.

PARTS BAG



Alternate **Mounting Screw**



Outlet Box Screw



Wire Connector

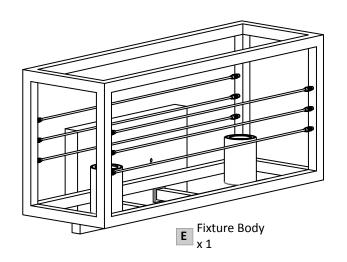


Table of Contents

Crossbar Assembly

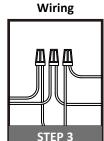
Alternate **Mounting Screw**



Crossbar Assembly



STEP 2





STEP 4



