

INSTALLATION GUIDE FOR PCESS8625C

SAFETY INFORMATION

SAFETY INFORMATION Released Date: 2020-11-04

Please read and understand this entire manual before attempting to assemble, install or operate the product.


WARNING

• RISK OF ELECTRIC SHOCK - Before beginning installation, turn off electricity at the circuit breaker box or the main fuse box.

CAUTION

- For your safety, read instructions completely before beginning installation.
- If in doubt about electrical installation, consult a licensed electrician.

TOOLS REQUIRED







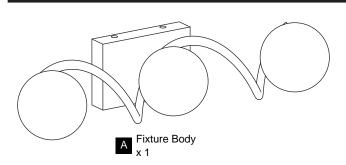
Ratings	120Vac, 60Hz	
	Model No.	Wattage
	PCESS8625C	15W

CARE AND MAINTENANCE

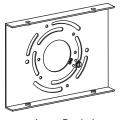
• Wipe clean using soft, dry cloth or static duster. Always avoid using harsh chemicals and abrasives to clean fixture as they may damage the finish.

 $If you need further assistance \ call \ Quoizel \ Customer \ Care \ at \ 1-800-645-3184 \ (9:00 am-5:00 pm \ EST), \ or \ visit \ us \ on-line \ at \ www.quoizel.com.$

PACKAGE CONTENTS

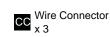


MOUNTING HARDWARE

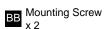








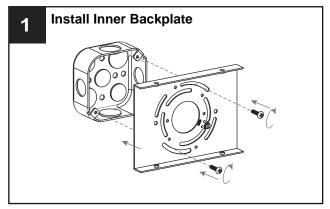


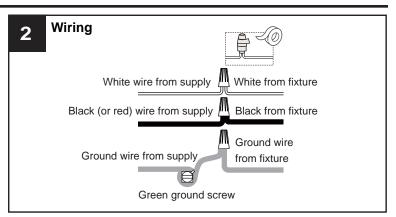


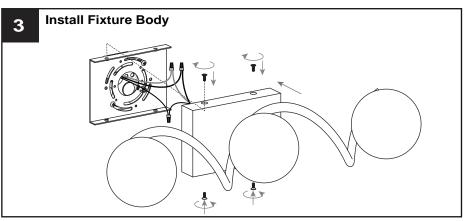


DD Outlet Box Screw

MOUNTING HARDWARE







Your installation is now complete! Restore electricity and save this sheet for future reference.