


### Installation Guide For Style PCNEW136MBK

## **Tools Required**



### **Light Source**

45W

# Fixture Height Adjustable 16.75" to 100"

### $oldsymbol{\Delta}$ Warnings and Cautions

Turn off the electricity at the circuit breaker before installation. Consult a licensed electrician if in doubt about installation.

### **Package Contents**

**Preparation**: Identify and inspect all parts before beginning the installation.

Missing or damaged parts? Contact your original place of purchase.





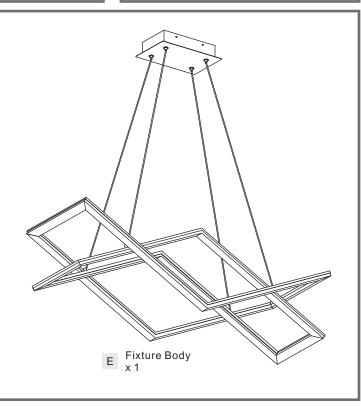




**Outlet Box Screw** 

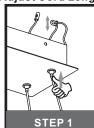


Wire Connector



### Table of **Contents**

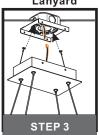
Adjust Cord Length




Inner Backplate



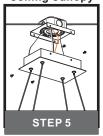
Lanyard



Wiring



**Ceiling Canopy** 



# STEP 1 Safety Clip Pin

