



Installation Guide For Style MAN8411WT

Tools Required



Light Source



3BULBS REQUIRED BULBSNOTINCLUDED

$oldsymbol{\Delta}$ Warnings and Cautions

Turn off the electricity at the circuit breaker before installation. Consult a licensed electrician if in doubt about installation.

Turn off power to the fixture and allow the bulbs to cool before replacing.

Package Contents

Preparation: Identify and inspect all parts before beginning the installation.

Missing or damaged parts? Contact your original place of purchase.





Crossbar A Assembly



Mounting Screw



Outlet Box Screw



Wire Connector

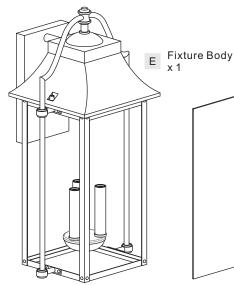

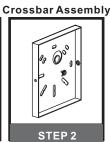
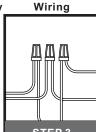


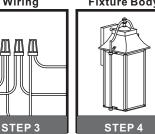


Table of **Contents**









Fixture Body

