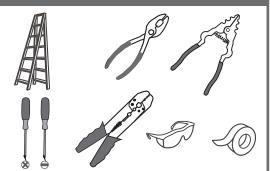
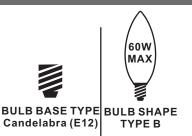


Installation Guide For Style BDB5025GK and BDB5025AWH





Light Source



5BULBS REQUIRED BULBSNOTINCLUDED

Fixture Height Adjustable 27.5" to 76.5"

$oldsymbol{\Delta}$ Warnings and Cautions

Turn off the electricity at the circuit breaker before installation. Consult a licensed electrician if in doubt about installation.

Turn off power to the fixture and allow the bulbs to cool before replacing.

Package Contents

Preparation: Identify and inspect all parts before beginning the installation.

Missing or damaged parts? Contact your original place of purchase.

PARTS BAG



Crossbar Assembly



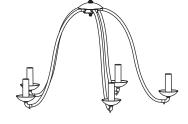
Outlet Box Screw



C Wire Connector х3



Quick Link



H Fixture Body x 1

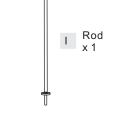




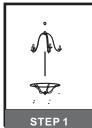






Table of **Contents**

Fixture Loop

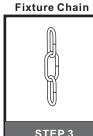




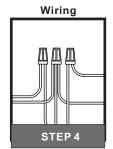
E Fixture Chain

F Ceiling Canopy

STEP 2



STEP 3





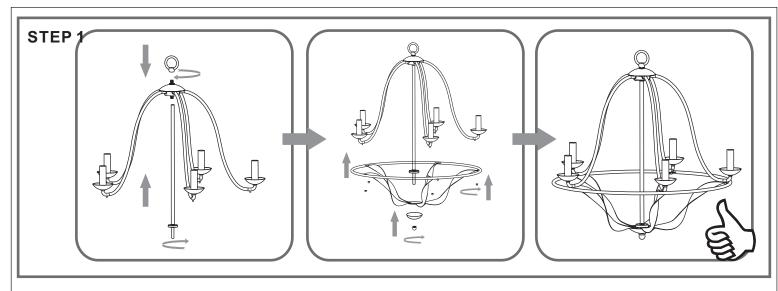
STEP 5



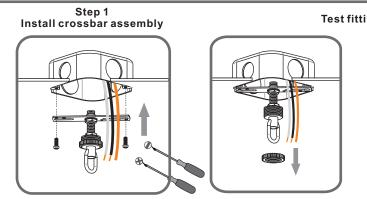
©2019 QuoizelInc.

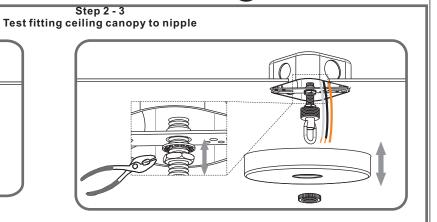
visit us on-line at www.quoizel.com

Released Date: 2019-09-19



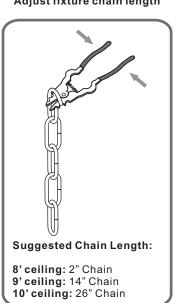


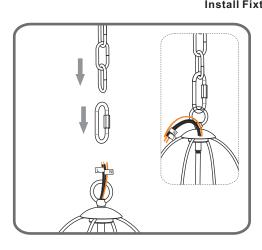


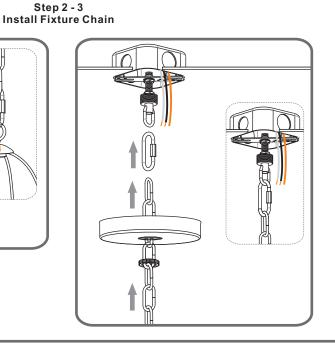


Step 1
Adjust fixture chain length

STEP 3







©2019 QuoizelInc.

visit us on-line at www.quoizel.com

