


Installation Guide For Styles PHX8622MBK and PHX8622WT

Tools Required



Light Source

BULBS NOT INCLUDED



BULB BASE TYPE Candelabra (E12)



TYPE B **3 BULBS REQUIRED**

$oldsymbol{\Delta}$ Warnings and Cautions

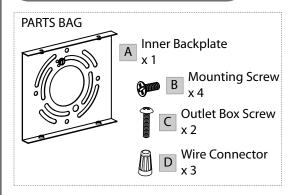
Turn off the electricity at the circuit breaker before installation. Consult a licensed electrician if in doubt about installation.

Turn off power to the fixture and allow the bulbs to cool before replacing.

Package Contents

Preparation: Identify and inspect all parts before beginning the installation.

Missing or damaged parts? Contat your original place of purchase.



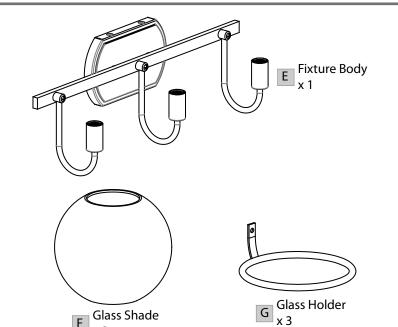


Table of Contents

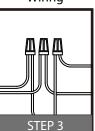
Glass Holder



Inner Backplate



Wiring



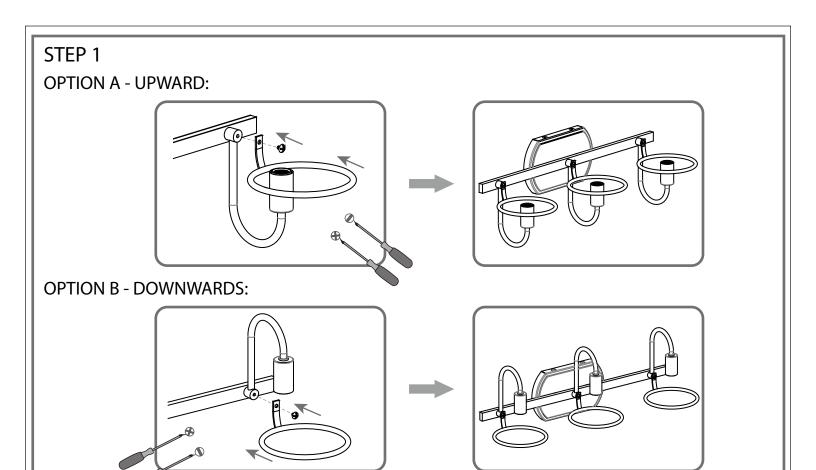
Fixture Body

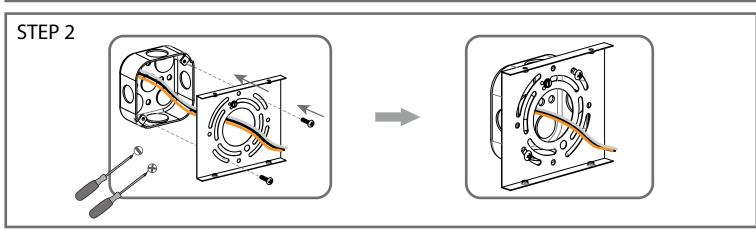


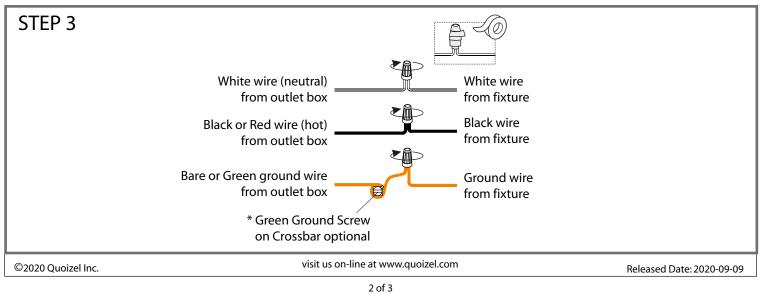
STEP 4

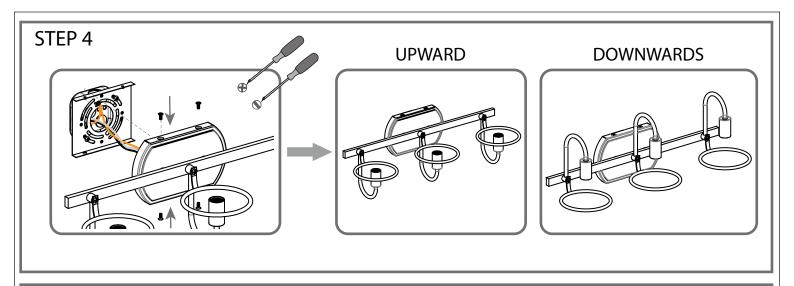


Glass Shade

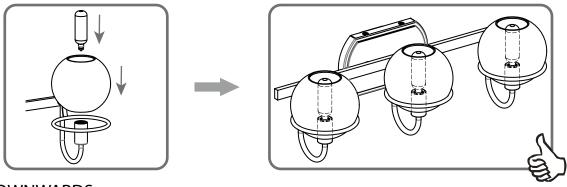




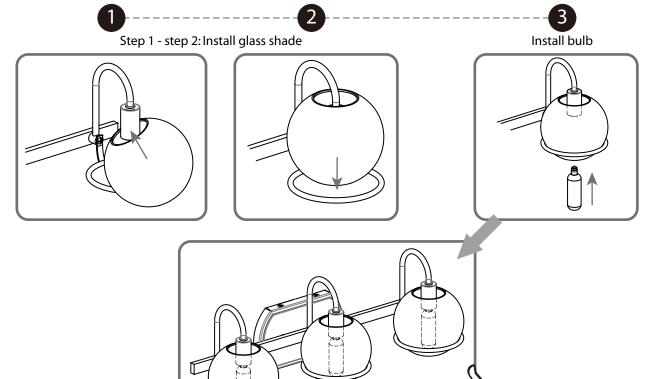








OPTION B - DOWNWARDS:



©2020 Quoizel Inc.

visit us on-line at www.quoizel.com

Released Date: 2020-09-09