

INSTALLATION GUIDE FOR PCOH1608BN and PCOH1608OI



SAFETY INFORMATION

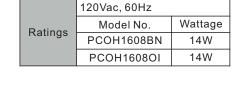
Released Date: 2022-12-13

Please read and understand this entire manual before attempting to assemble, install or operate the product.

WARNING

- RISK OF ELECTRIC SHOCK Before beginning installation, turn off electricity at the circuit breaker box or the main fuse box.
- **CAUTION**
- For your safety, read instructions completely before beginning installation. If in doubt about electrical installation, consult a licensed electrician.

 TOOLS REQUIRED





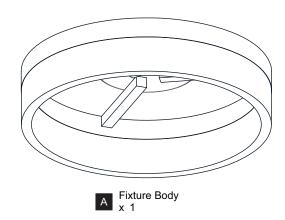
CARE AND MAINTENANCE

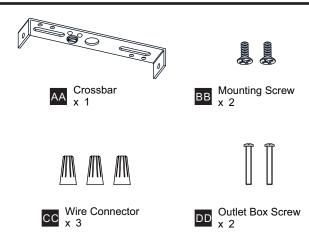
Wipe clean using soft, dry cloth or static duster. Always avoid using harsh chemicals and abrasives to clean fixture as they may damage the finish.

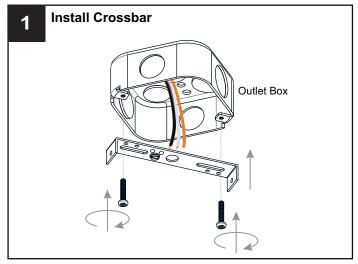
If you need further assistance call Quoizel Customer Care at 1-800-645-3184 (9:00am - 5:00pm EST), or visit us on-line at www.quoizel.com.

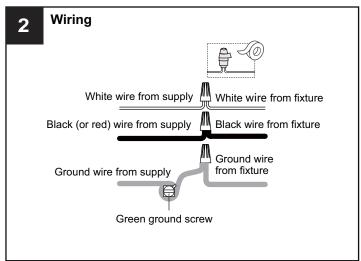
PACKAGE CONTENTS

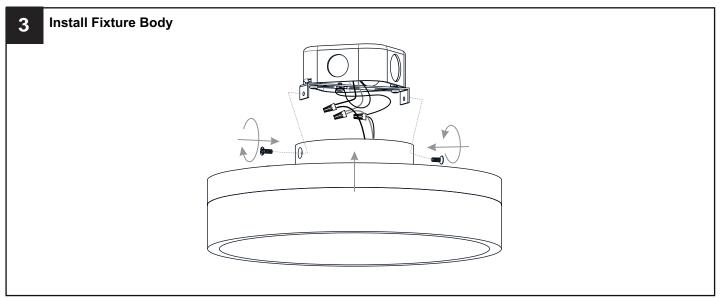
MOUNTING HARDWARE











Your installation is now complete! Restore electricity and save this sheet for future reference.