


Installation Guide For Style MYR8615BN

Tools Required



Light Source





BULB SHAP

2 BULBS REQUIRED
BULBS NOT INCLUDED

△ Warnings and Cautions

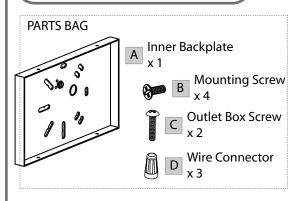
Turn off the electricity at the circuit breaker before installation. Consult a licensed electrician if in doubt about installation.

Turn off power to the fixture and allow the bulbs to cool before replacing.

Package Contents

Preparation: Identify and inspect all parts before beginning the installation.

Missing or damaged parts? Contat your original place of purchase.



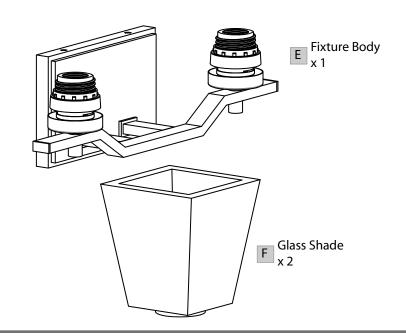


Table of Contents

Inner Backplate



