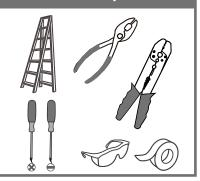



# **Installation Guide** For Styles GIB8630MBK

# **Tools Required**



# **Light Source**



4BULBS REQUIRED **BULBS NOTINCLUDED** 

# $oldsymbol{\Delta}$ Warnings and Cautions

Turn off the electricity at the circuit breaker before installation. Consult a licensed electrician if in doubt about installation.

Turn off power to the fixture and allow the bulbs to cool before replacing.

## **Package Contents**

**Preparation**: Identify and inspect all parts before beginning the installation.

Missing or damaged parts? Contact your original place of purchase.

### **PARTS BAG**



Mounting Screw

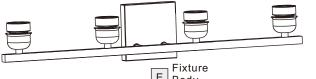


Outlet Box Screw



Inner В Backplate









G Socket Collar

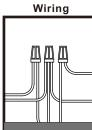
### Shade x 4

### Table of **Contents**

### **Inner Backplate**

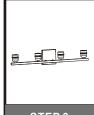


STEP 1



STEP 2

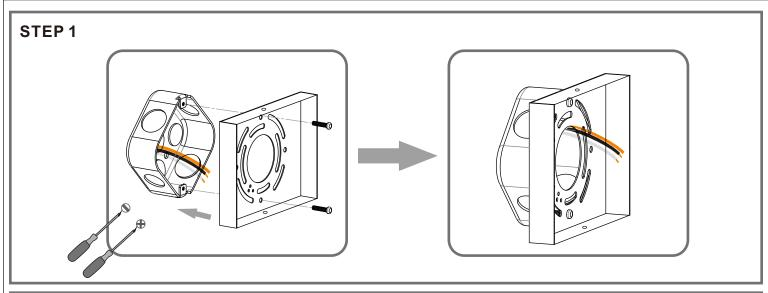
### **Fixture Body**

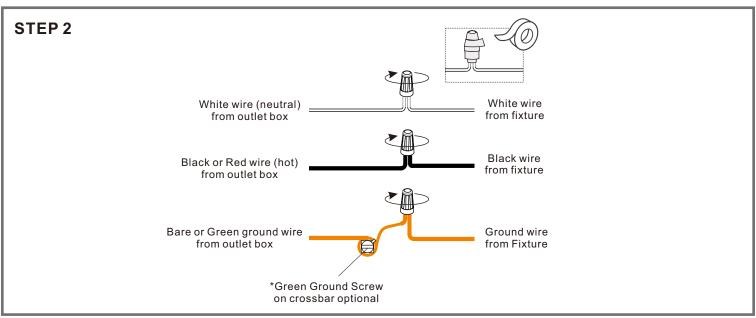


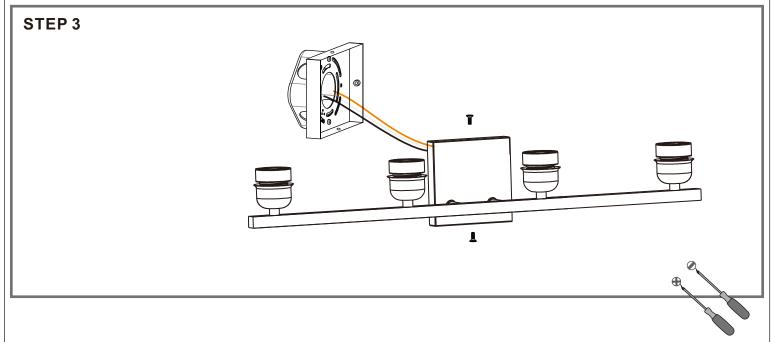
STEP 3



STEP 4







# STEP 4