INSTALLATION GUIDE FOR PCSTG138C and PCSTG138MBK

SAFETY INFORMATION

Please read and understand this entire manual before attempting to assemble, install or operate the product. WARNING


RISK OF ELECTRIC SHOCK - Before beginning installation, turn off electricity at the ٠ circuit breaker box or the main fuse box.

CAUTION

For your safety, read instructions completely before beginning installation.

If in doubt about electrical installation, consult a licensed electrician.

TOOLS REQUIRED

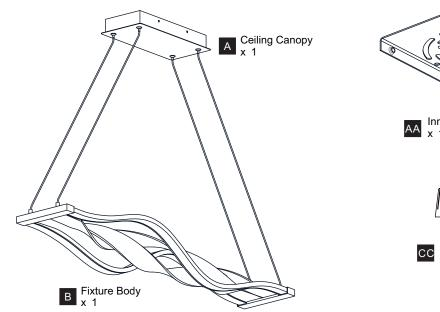


CARE AND MAINTENANCE

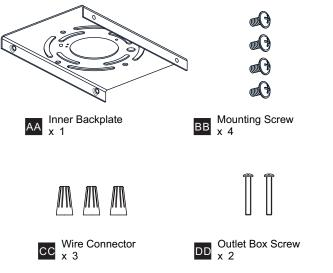
Wipe clean using soft, dry cloth or static duster. Always avoid using harsh chemicals and abrasives to clean fixture as they may damage the finish.

If you need further assistance call Quoizel Customer Care at 1-800-645-3184 (9:00am - 5:00pm EST), or visit us on-line at www.quoizel.com.

PACKAGE CONTENTS



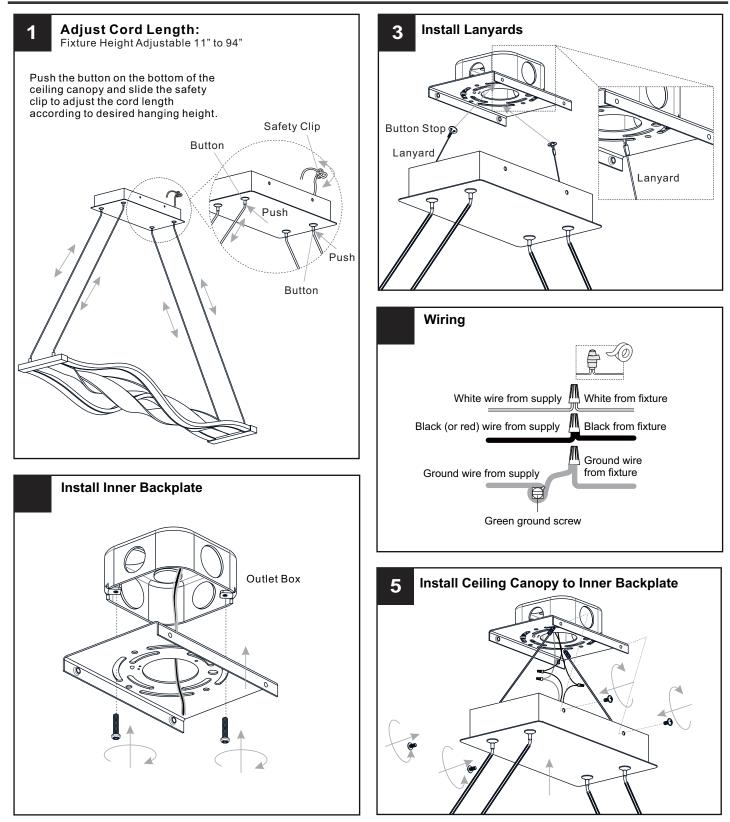
MOUNTING HARDWARE



Released Date: 2021-07-27

Ratings	120Vac, 60Hz		
	Model No.	Wattage	
	PCSTG138C	28W	
	PCSTG138MBK	28W	

INSTALLATION



Your installation is now complete! Restore electricity and save this sheet for future reference.