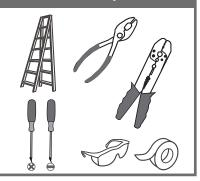



Installation Guide For Styles GIB8613MBK

Tools Required



Light Source



BULBSNOTINCLUDED

⚠ Warnings and Cautions

Turn off the electricity at the circuit breaker before installation. Consult a licensed electrician if in doubt about installation.

Turn off power to the fixture and allow the bulbs to cool before replacing.

Package Contents

Preparation: Identify and inspect all parts before beginning the installation.

Missing or damaged parts? Contact your original place of purchase.

PARTS BAG



Mounting Screw x 2



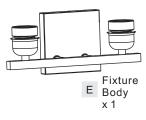
C Outlet Box Screw



Inner Backplate x 1



D Wire Connector х3



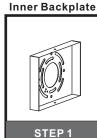


Shade x 2

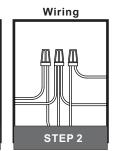


G Socket Collar

Table of **Contents**



STEP 1



Fixture Body



Shade & Bulb



