

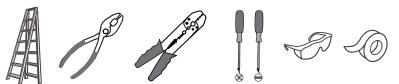
# SAFETY INFORMATION

DIZEL

Please read and understand this entire manual before attempting to assemble, install or operate the product.

- WARNING
- RISK OF ELECTRIC SHOCK Before beginning installation, turn off electricity at the circuit breaker box or the main fuse box.
- RISK OF FIRE Use bulbs specified by the markings and/or labels on the fixture.
- CAUTION
- For your safety, read instructions completely before beginning installation.
- If in doubt about electrical installation, consult a licensed electrician. •
- Turn off electricity to fixture before replacing the bulb(s).

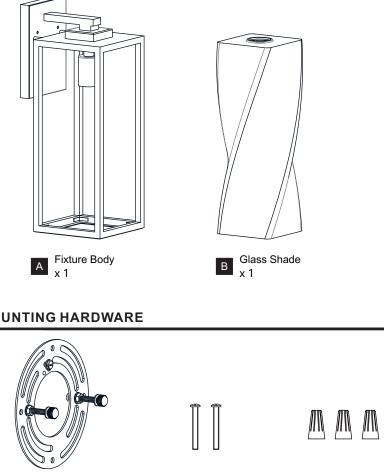
#### **TOOLS REQUIRED**



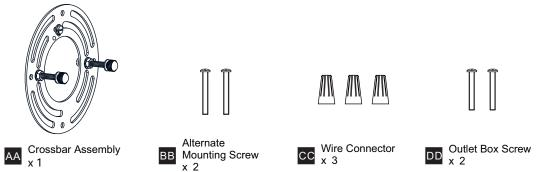
#### **CARE AND MAINTENANCE**

- Wipe clean using soft, dry cloth or static duster. Always avoid using harsh chemicals and abrasives to clean fixture as they may damage the finish.
- If you need further assistance call Quoizel Customer Care at 1-800-645-3184 (9:00am 5:00pm EST), or visit us on-line at www.quoizel.com.

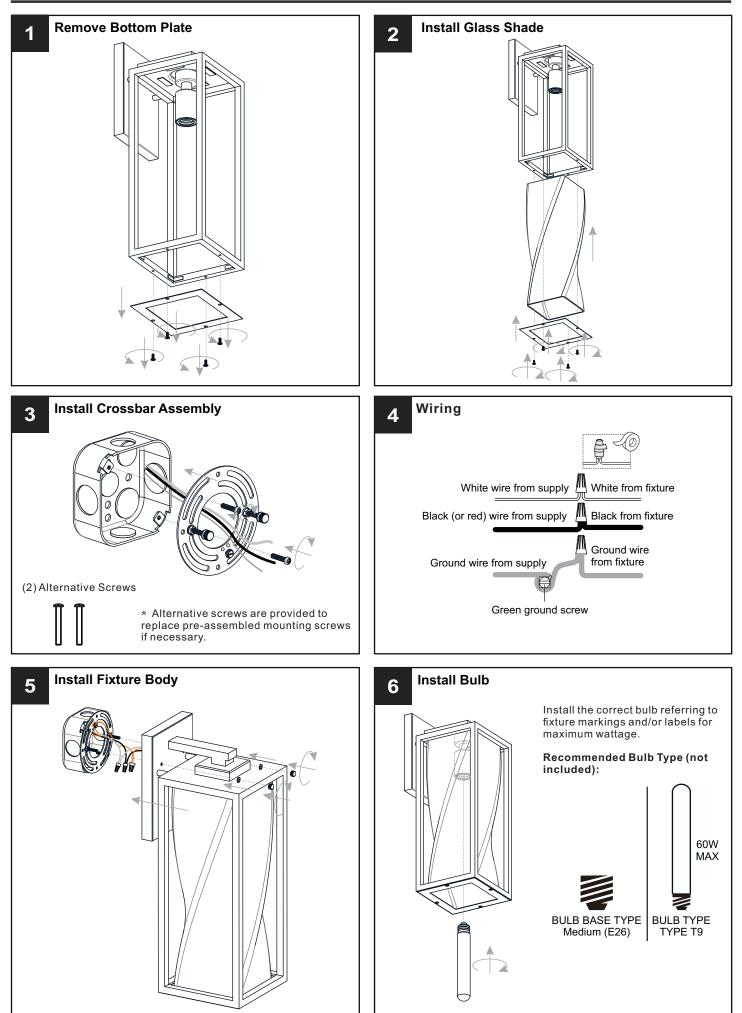
### **PACKAGE CONTENTS**

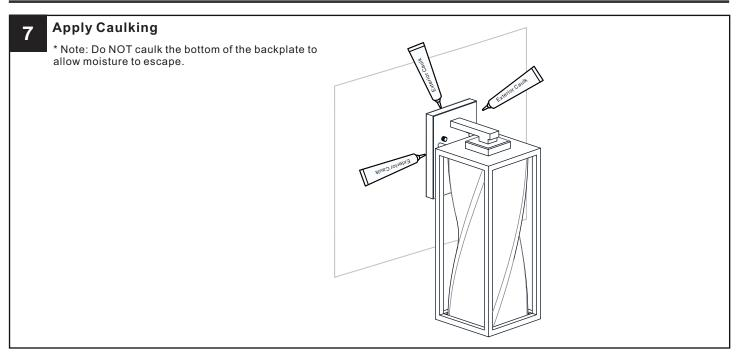


## **MOUNTING HARDWARE**



# INSTALLATION





Your installation is now complete! Restore electricity and save this sheet for future reference.