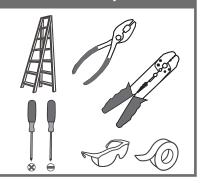
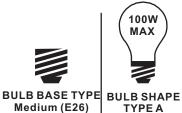


Installation Guide For Styles WKF8409EK and WKF8409W

Tools Required



Light Source



1BULB REQUIRED BULBNOTINCLUDED

$oldsymbol{\Delta}$ Warnings and Cautions

Turn off the electricity at the circuit breaker before installation. Consult a licensed electrician if in doubt about installation.

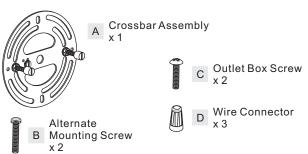
Turn off power to the fixture and allow the bulbs to cool before replacing.

Package Contents

Preparation: Identify and inspect all parts before beginning the installation.

Missing or damaged parts? Contact your original place of purchase.





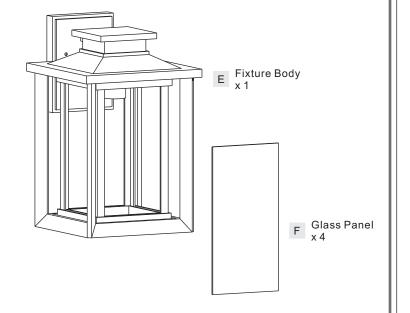



Table of **Contents**

Alternate Mounting Screw

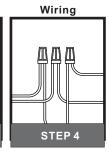




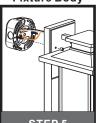
STEP 2



STEP 3



Fixture Body



STEP 5



STEP 6



