INSTALLATION GUIDE FOR SPE8406CNC

SAFETY INFORMATION

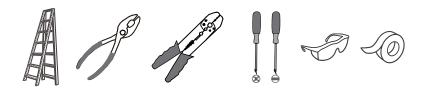
Please read and understand this entire manual before attempting to assemble, install or operate the product. WARNING

RISK OF ELECTRIC SHOCK - Before beginning installation, turn off electricity at the circuit breaker box or the main fuse box.

CAUTION

- For your safety, read instructions completely before beginning installation. If in doubt about electrical installation, consult a licensed electrician.

TOOLS REQUIRED



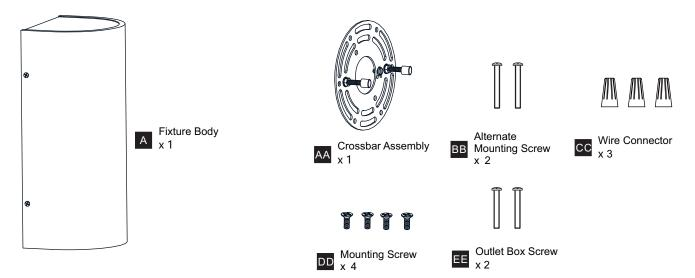
CARE AND MAINTENANCE

Wipe clean using soft, dry cloth or static duster. Always avoid using harsh chemicals and abrasives to clean fixture as they may damage • the finish.

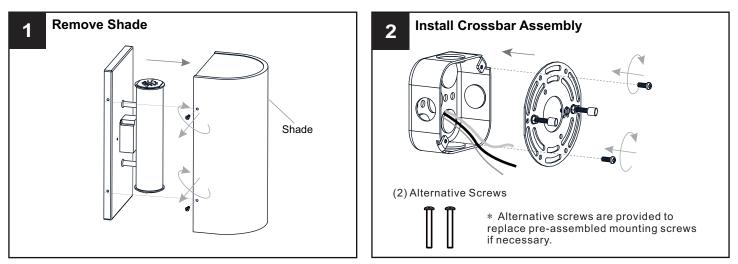
If you need further assistance call Quoizel Customer Care at 1-800-645-3184 (9:00am - 5:00pm EST), or visit us on-line at www.quoizel.com.

PACKAGE CONTENTS

MOUNTING HARDWARE



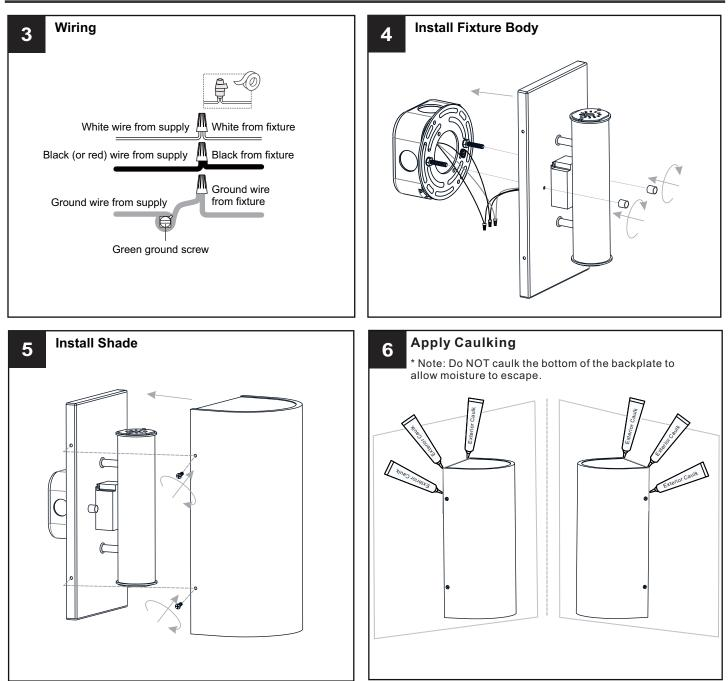
INSTALLATION



Released Date: 2022-09-07

	120Vac, 60Hz	
Ratings	Model No.	Wattage
	SPE8406CNC	17W

INSTALLATION



Your installation is now complete! Restore electricity and save this sheet for future reference.