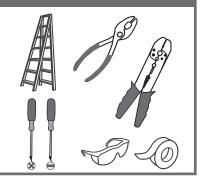


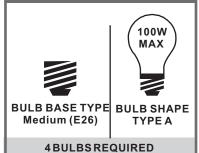
## **Installation Guide**

# For Styles DNY8604C, DNY8604EK and DNY8604BN

#### **Tools Required**



# **Light Source**



BULBSNOTINCLUDED

## ⚠ Warnings and Cautions

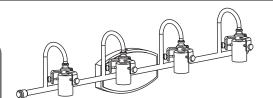
Turn off the electricity at the circuit breaker before installation. Consult a licensed electrician if in doubt about installation.

Turn off power to the fixture and allow the bulbs to cool before replacing.

#### Package Contents

Preparation: Identify and inspect all parts before beginning the installation.

Missing or damaged parts? Contact your original place of purchase.



E Fixture Body

#### **PARTS BAG**



Mounting A Screw x 2



B Outlet Box Screw



C Wire Connector



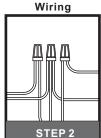
Inner D Backplate



Shade F x 4

#### Table of Contents





Fixture Body



Shade & Bulb



# STEP 1

