



# Installation Guide For Style WTN8616MBK

### **Tools Required**



#### Light Source



2 BULBS REQUIRED BULBS NOT INCLUDED

#### △ Warnings and Cautions

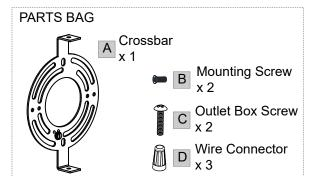
Turn off the electricity at the circuit breaker before installation. Consult a licensed electrician if in doubt about installation.

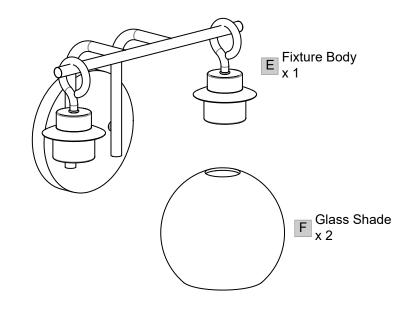
Turn off power to the fixture and allow the bulbs to cool before replacing.

## Package Contents

Preparation: Identify and inspect all parts before beginning the installation.

Missing or damaged parts? Contat your original place of purchase.





## Table of Contents



