


Installation Guide For Style PCMCN8624C

Tools Required



Light Source

19W **LED**

$oldsymbol{\Delta}$ Warnings and Cautions

Turn off the electricity at the circuit breaker before installation. Consult a licensed electrician if in doubt about installation.

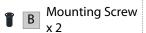
Package Contents

Preparation: Identify and inspect all parts before beginning the installation.

Missing or damaged parts? Contat your original place of purchase.









Outlet Box Screw

Wire Connector

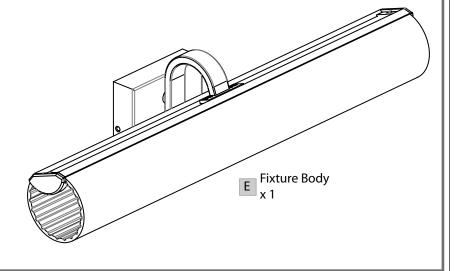
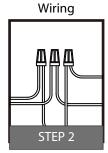


Table of Contents

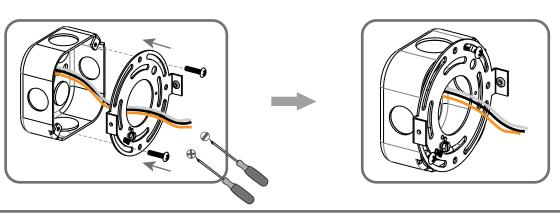


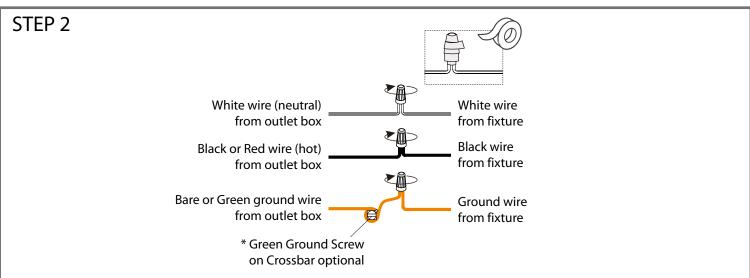


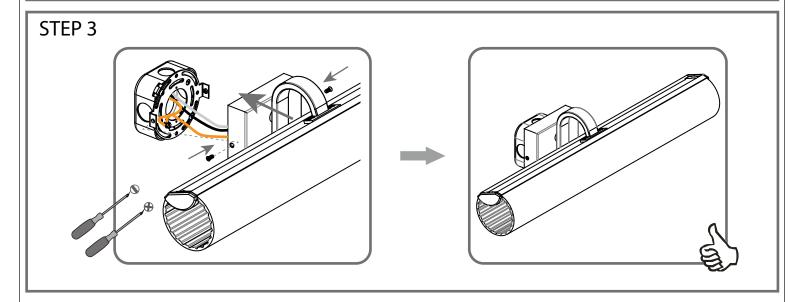












How To Replace Shade
Place the fixture body onto a flat working surface to prcoess this procedure.

