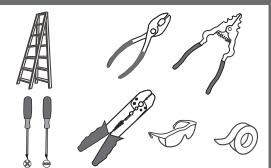



Installation Guide For Style QF5223MBK

Tools Required



Light Source



4BULBS REQUIRED BULBSNOTINCLUDED

Fixture Height Adjustable29.25" to 77.25"

$oldsymbol{\Delta}$ Warnings and Cautions

Turn off the electricity at the circuit breaker before installation. Consult a licensed electrician if in doubt about installation.

Turn off power to the fixture and allow the bulbs to cool before replacing.

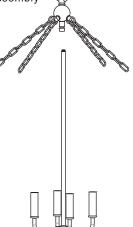
Package Contents

Preparation: Identify and inspect all parts before beginning the installation.

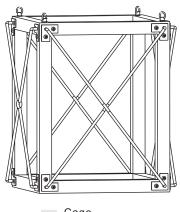
Missing or damaged parts? Contact your original place of purchase.

Quick Link



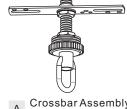






Cage x 1

PARTS BAG



Crossbar Assembly



Outlet Box Screw



C Wire Connector х3



F Ceiling Canopy

E Fixture Chain

Table of Contents

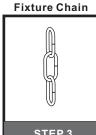




STEP 1



STEP 2



STEP 3

