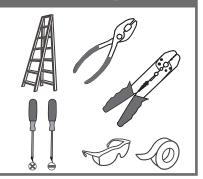


# Installation Guide For Style MAN8409WT

#### **Tools Required**



#### LightSource



2BULBSREQUIRED BULBSNOTINCLUDED

# **⚠** Warnings and Cautions

Turn off the electricity at the circuit breaker before installation. Consult a licensed electrician if in doubt about installation.

Turn off power to the fixture and allow the bulbs to cool before replacing.

#### **Package Contents**

**Preparation**: Identify and inspect all parts before beginning the installation.

Missing or damaged parts? Contact your original place of purchase.





Crossbar A Assembly x 1



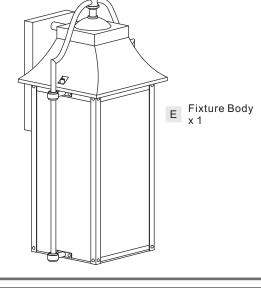
B Mounting Screw



Outlet Box Screw



D Wire Connector



# Table of Contents


Crossbar Assembly

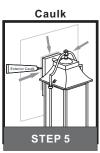


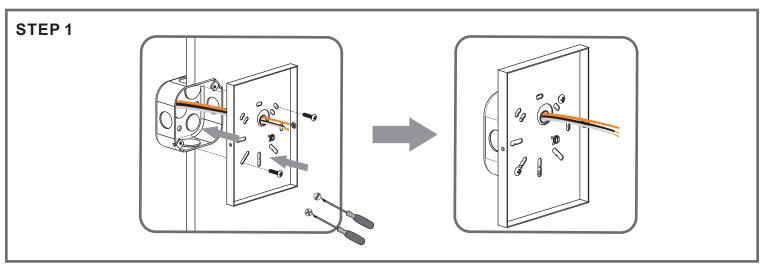
STEP 2

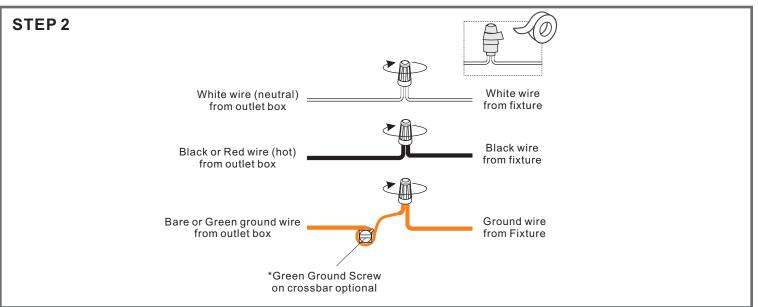
Wiring

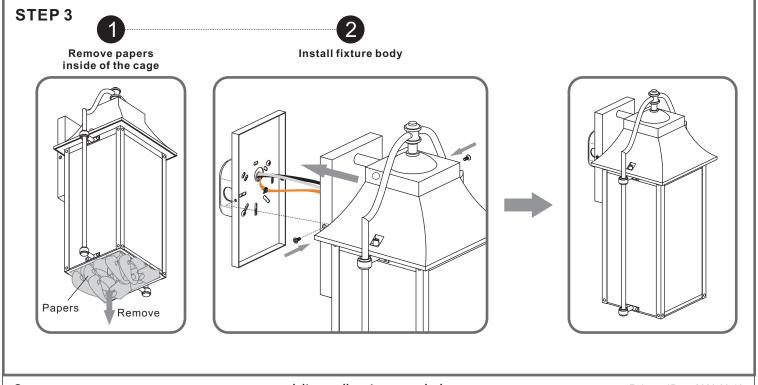










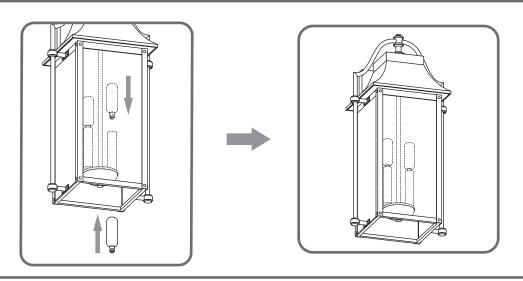


© 2020 Quoizel Inc.

visit us on-line at www.quoizel.com

Released Date: 2020-03-16

## STEP 4



## STEP 5

