

INSTALLATION GUIDE FOR PCOSH1513C



SAFETY INFORMATION

Released Date: 2021-12-27

Please read and understand this entire manual before attempting to assemble, install or operate the product.

WARNING

RISK OF ELECTRIC SHOCK - Before beginning installation, turn off electricity at the circuit breaker box or the main fuse box.

- For your safety, read instructions completely before beginning installation.
- If in doubt about electrical installation, consult a licensed electrician.

TOOLS REQUIRED









	120Vac, 60Hz	
Ratings	Model No.	Wattage
	PCOSH1513C	27W

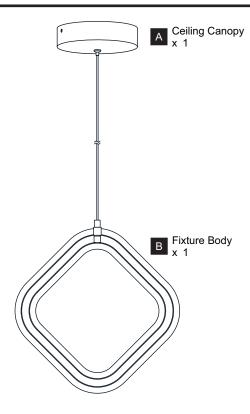
CARE AND MAINTENANCE

Wipe clean using soft, dry cloth or static duster. Always avoid using harsh chemicals and abrasives to clean fixture as they may damage the finish.

If you need further assistance call Quoizel Customer Care at 1-800-645-3184 (9:00am - 5:00pm EST), or visit us on-line at www.quoizel.com.

PACKAGE CONTENTS

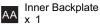
MOUNTING HARDWARE

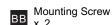






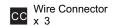




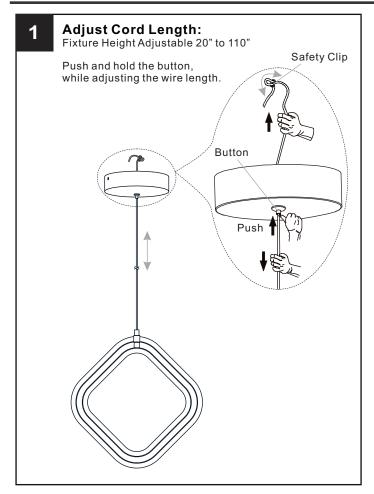


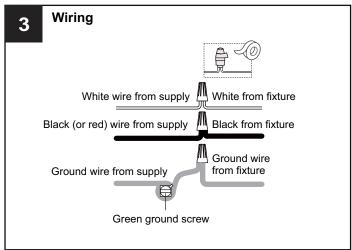


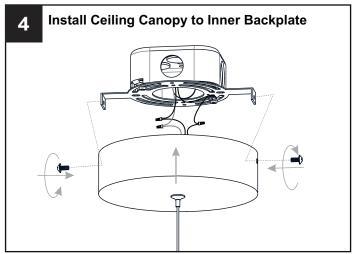


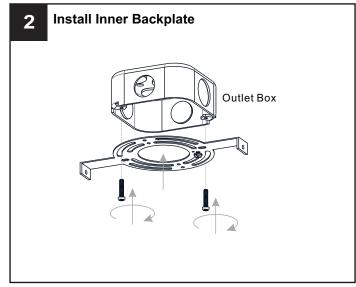


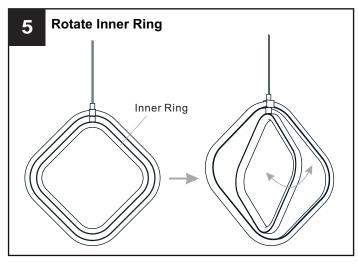
Outlet Box Screw DD x 2











Your installation is now complete! Restore electricity and save this sheet for future reference.