INSTALLATION GUIDE FOR DAY8406EK

IZFI

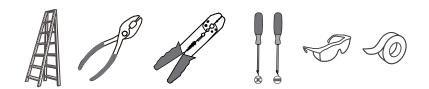
Please read and understand this entire manual before attempting to assemble, install or operate the product.

WARNING
RISK OF ELECTRIC SHOCK - Before beginning installation, turn off electricity at the circuit breaker box or the main fuse box.

CAUTION

- For your safety, read instructions completely before beginning installation.
- If in doubt about electrical installation, consult a licensed electrician.

TOOLS REQUIRED



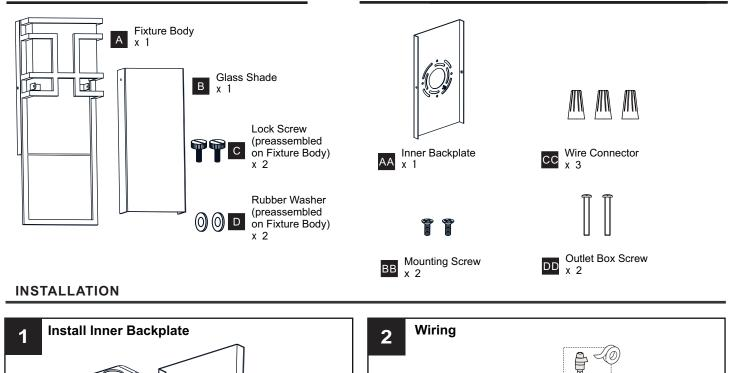
CARE AND MAINTENANCE

• Wipe clean using soft, dry cloth or static duster. Always avoid using harsh chemicals and abrasives to clean fixture as they may damage the finish.

If you need further assistance call Quoizel Customer Care at 1-800-645-3184 (9:00am - 5:00pm EST), or visit us on-line at www.quoizel.com.

PACKAGE CONTENTS

MOUNTING HARDWARE



Rating Model No. Wattage DAY8406EK 15W

Multe from fixture

M Black from fixture

Ground wire

from fixture

M

E

Green ground screw

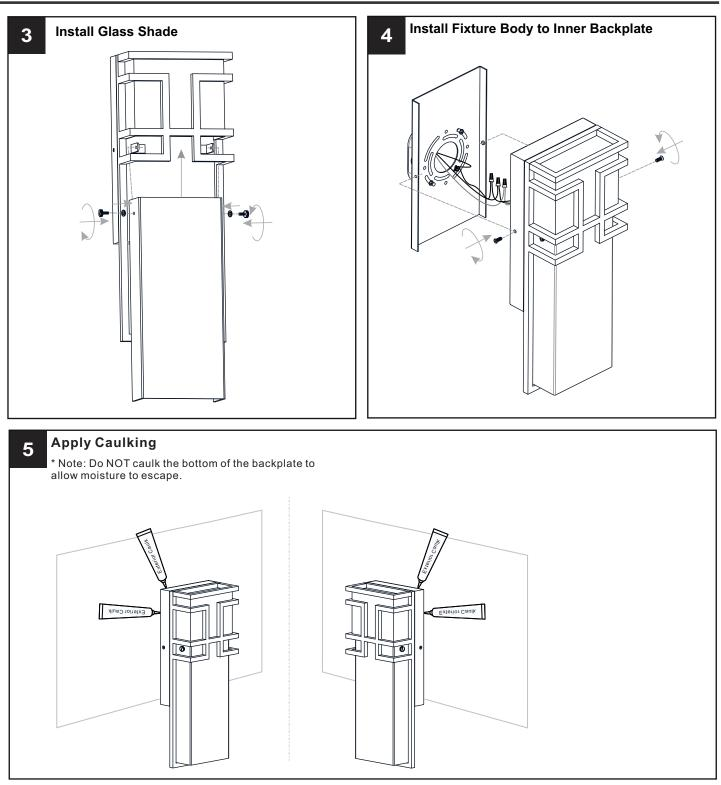
White wire from supply

Black (or red) wire from supply

Ground wire from supply

Released Date: 2024-04-30

INSTALLATION



Your installation is now complete! Restore electricity and save this sheet for future reference.