


Installation Guide For Style AWD8632MBK

Tools Required



Light Source





4 BULBS REQUIRED BULBS NOT INCLUDED

$oldsymbol{\Delta}$ Warnings and Cautions

Turn off the electricity at the circuit breaker before installation. Consult a licensed electrician if in doubt about installation.

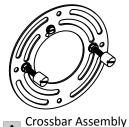
Turn off power to the fixture and allow the bulbs to cool before replacing.

Package Contents

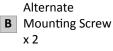
Preparation: Identify and inspect all parts before beginning the installation.

Missing or damaged parts? Contat your original place of purchase.

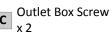
PARTS BAG



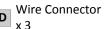












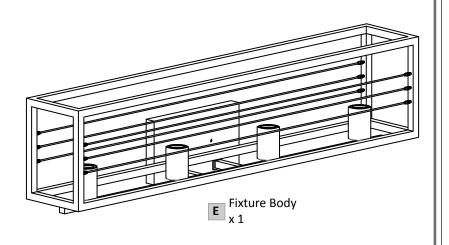


Table of Contents

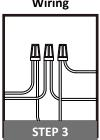
Alternate **Mounting Screw**



Crossbar Assembly



Wiring



Fixture Body



Bulb



