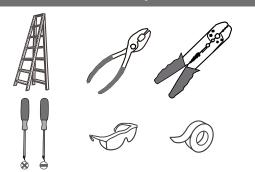


Installation Guide For Style AWD8624MBK

Tools Required



Light Source





3 BULBS REQUIRED BULBS NOT INCLUDED

△ Warnings and Cautions

Turn off the electricity at the circuit breaker before installation. Consult a licensed electrician if in doubt about installation.

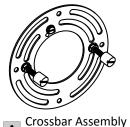
Turn off power to the fixture and allow the bulbs to cool before replacing.

Package Contents

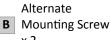
Preparation: Identify and inspect all parts before beginning the installation.

Missing or damaged parts? Contat your original place of purchase.

PARTS BAG



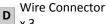












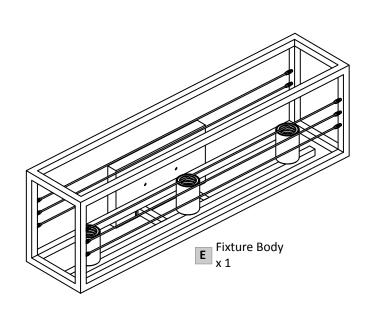


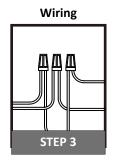
Table of Contents

Alternate Mounting Screw





Crossbar







©2020 Quoizel Inc.

visit us on-line at www.quoizel.com

Released Date: 2020-08-27

